Specifications

Coaxial 2-way: Woofer 13 cm, Speaker

polypropylene cone type Tweeter 3 cm, PEI, balance dome type

Maximum input power 120 W Rated input power 30 W

Impedance Sensitivity 4 ohms 90 dB/W/m $40 - 30,000 \; \mathrm{Hz}$ Frequency response

Approx. 630 g per speaker

Design and specifications are subject to change without notice.

Dimensions ø 137.5 ø 130 20.5 48* Unit: mm * Mounting depth



3-046-196**-11** (1)

13cm Coaxial 2-way Speaker

Instructions

XS-F1320SL

Sony Corporation © 2000 Printed in China

Precautions

- Do not continuously drive the speaker system over the power handling capacity.
- Keep recorded tapes, watches, and personal credit cards using magnetic coding away from the speaker system to protect them from damage caused by the magnets in the speakers.

If you cannot find an appropriate mounting location, consult your car dealer or your nearest Sony ${\sf Son}$ dealer before mounting.



Sony on line http://www.world.sony.com/

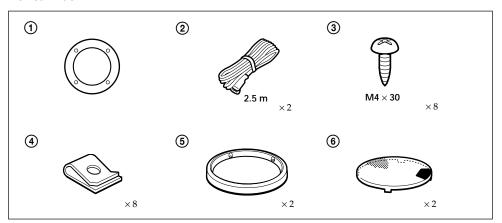
Mounting

Before Mounting

- A depth of at least 48 mm is required for mounting the woofer. Keep the following in mind when choosing a mounting location.
- A hole may already be provided in the metal frame of the front door.
- Nothing should interfere with the speaker inside the door.
- The speaker inside the door must not come into contact with the window when it is open.
- \bullet Be careful that speakers are out of the way of the window cranks, door handles, and arm rests.

If you cannot find an appropriate mounting location, check with your car dealer or consult the nearest Sony dealer.

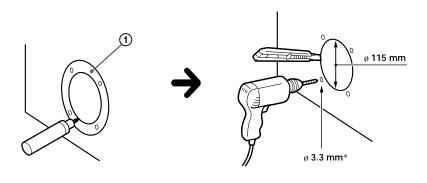
Parts List



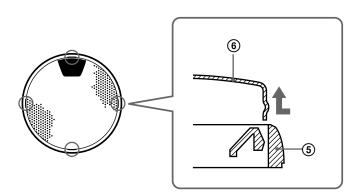
Mounting example

Mark the four bolt holes. Make them 3.3 mm* in diameter.

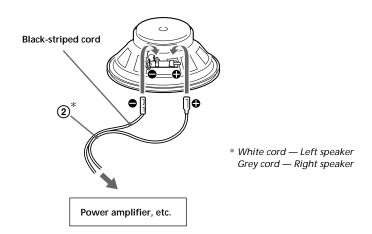
* When using ④ = 5 mm



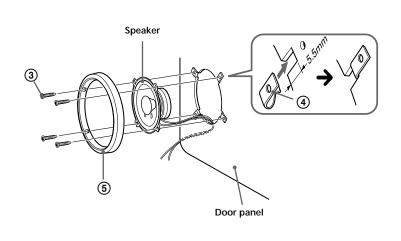
Remove the grille net.



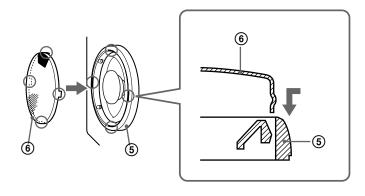
3



4



5 Press and insert the edges of the grille net.



How to remove the grille net

